## CALAVERAS COUNTY POINT IN TIME COUNT JANUARY 24, 2024

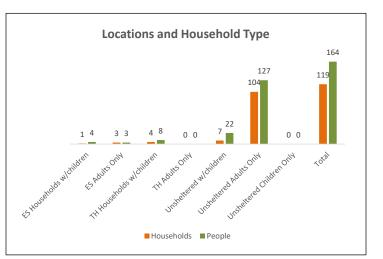
## **Calaveras County**

HUD Defined Homeless Po	pulations					
Location & Family Type	Households	People				
ES Households w/children	1	4				
ES Adults Only	3	3				
TH Households w/children	4	8				
TH Adults Only	0	0				
Unsheltered w/children	7	22				
Unsheltered Adults Only	104	127				
Unsheltered Children Only	0	0				
Total	119	164				
Age Groups	Sheltered	Unsheltered				
Number of children < 18	7	12				
Number of Youth (age 18-24)	1	0				
Number of Adults ( age 25-34) Number of Adults ( age 35-44)	4 1	42 30				
Number of Adults ( age 45-54)	1	36				
Number of Adults ( age 55-64)	0	19				
Number of Adults ( age 65 and older)	1	6				
indiniser of Addits (dge os and older)	-	0				
Genders	Sheltered	Unsheltered				
Woman (Girl- if child)	8	54				
Man (Boy - if child)	7	73				
Culturally Specific Identity	0	0				
Transgender	0	0				
Non-Binary	0	0				
Questioning	0	0				
Different Identity	0	22				
More Than One Gender*	0	0				
Unknown	0	0				
Race	Sheltered	<u>Unsheltered</u>				
American Indian or Alaska Native or Indigenous	0	1				
American Indian or Alaska Native or Indigenous						
and Hispanic/Latina/e/o	0	0				
Asian or Asian American	0	0				
Asian or Asian American and Hispanic/Latina/e/o	0	0				
Black or African American or African	0	0				
Black or African American or African and	0	0				
Hispanic/Latina/e/o	0	0				
Hispanic/Latina/e/o	0	2				
Middle Eastern or North African	0	0				
Middle Eastern or North African and	Ū	0				
Hispanic/Latina/e/o	0	0				
Native Hawaiian or Pacific Islander	0	0				
Native Hawaiian or Pacific Islander and						
Hispanic/Latina/e/o	0	0				
White	15	122				
White and Hispanic/Latina/e/o	4	0				
Multi-Racial and Hispanic/Latina/e/o	4	8				
Multi-Racial (not Hispanic/Latina/e/o)	0	0				
Unknown	0	16				
Unaccompanied Youth	Sheltered	Unsheltered				
Under 18 Years Old	0	0				
Youth 18-24	0	3				
Parenting Youth	Sheltered	Unsheltered				
Households	1	0				
Parenting Youth 18-24	2	0				
Children of Parenting Youth	1	0				
Other Categories	Sheltered	Unsheltered				
Chronic Homeless Indiv.	0	10				
Veterans Characia Usera Vete	0	3				
Chronic Homeless Vets.	0 0	1 14				
Mental Illness						
Other Disability	0	14				
HIV/AIDS	0	0				
Domestic Violence	0	27				
Non-HUD Data for Local Use						
Couch Surfers	Households	Peonle				
Households w/children	<u>Housenoids</u> 3	<u>People</u> 14				
Households Adults Only	23	31				
Inaccompanied Youth <18		0				

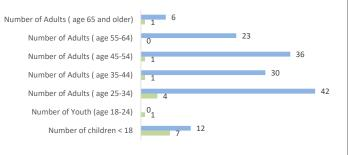
0

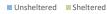
0

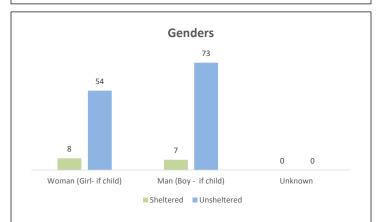
Unaccompanied Youth <18

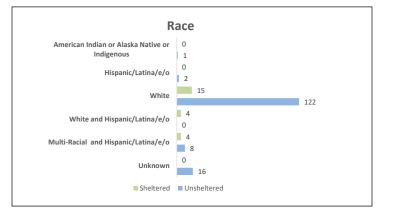


## Age Groups









## Homeless Data by County

County	Sheltered		Unsheltered		Couch Surfing
	Households	People	Households	People	People
Amador	35	52	126	161	16
Calaveras	8	15	111	149	45
Mariposa	27	27	25	25	1
Tuolumne	58	100	156	190	41
CoC Totals	128	194	418	525	103

