AMADOR COUNTY POINT IN TIME COUNT JANUARY 24, 2024

Amador County

HUD Defined Homeless Populations			
Location & Family Type	<u>Households</u>	<u>People</u>	
ES Households w/children	8	23	
ES Adults Only	20	20	
TH Households w/children	0	0	
TH Adults Only	7	9	
Unsheltered w/children	2	10	
Unsheltered Adults Only	124	151	
Unsheltered Children Only	0	0	
Total	161	213	

Age Groups	Sheltered	Unsheltered
Number of children < 18	12	6
Number of Youth (age 18-24)	4	7
Number of Adults (age 25-34)	6	31
Number of Adults (age 35-44)	10	35
Number of Adults (age 45-54)	10	38
Number of Adults (age 55-64)	5	23
Number of Adults (age 65 and older)	5	21

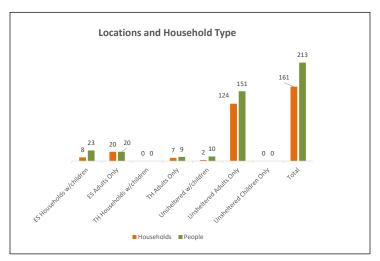
Genders	Sheltered	Unsheltered
Woman (Girl- if child)	26	48
Man (Boy - if child)	26	105
Culturally Specific Identity	0	0
Transgender	0	2
Non-Binary	0	1
Questioning	0	0
Different Identity	0	5
More Than One Gender*	0	0
Unknown	0	0

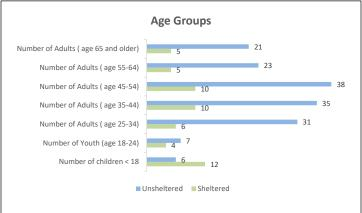
Unknown	0	0
<u>Race</u>	Sheltered	Unsheltered
American Indian or Alaska Native or Indigenous	1	2
American Indian or Alaska Native or Indigenous		
and Hispanic/Latina/e/o	0	0
Asian or Asian American	2	1
Asian or Asian American and Hispanic/Latina/e/o		
	0	0
Black or African American or African	4	2
Black or African American or African and		
Hispanic/Latina/e/o	1	0
Hispanic/Latina/e/o	0	2
Middle Eastern or North African	0	0
Middle Eastern or North African and		
Hispanic/Latina/e/o	0	0
Native Hawaiian or Pacific Islander	2	0
Native Hawaiian or Pacific Islander and		
Hispanic/Latina/e/o	0	0
White	27	137
White and Hispanic/Latina/e/o	1	0
Multi-Racial and Hispanic/Latina/e/o	2	10
Multi-Racial (not Hispanic/Latina/e/o)	2	0
Unknown	0	8

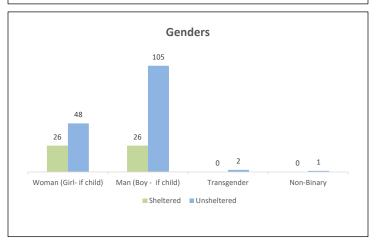
<u>Unaccompanied Youth</u>	<u>Sheltered</u>	<u>Unsheltered</u>
Under 18 Years Old	3	0
Youth 18-24	0	5
Parenting Youth	<u>Sheltered</u>	Unsheltered
Households	1	0
Parenting Youth 18-24	2	0
Children of Parenting Youth	1	0
Other Categories	Chaltanad	l i male alte ano d
Other Categories	Sheltered	Unsheltered
Chronic Homeless Individuals	4	24
Veterans	8	2
Chronic Homeless Veterans	2	5


2	8
	O
5	eterans 2
14	7
54	1
0	0
34	1
	1 0 1

Non-HUD Data for Local Use			
Couch Surfers	<u>Households</u>	<u>People</u>	
Households w/children	0	0	
Households Adults Only	15	16	
Unaccompanied Youth <18	0	0	









AMADOR COUNTY POINT IN TIME COUNT JANUARY 24, 2024

Homeless Data by County

County	Shelte	ered	d Unsheltered		Couch Surfing	
	<u>Households</u>	<u>People</u>	<u>Households</u>	<u>People</u>	<u>People</u>	
Amador	35	52	126	161	16	
Calaveras	8	15	111	149	45	
Mariposa	27	27	25	25	1	
Tuolumne	58	100	156	190	41	
CoC Totals	128	194	418	525	103	

